# SOTERIA"

# DETECTION >REFINED

# SOTERIA"

### HOW DOES IT WORK?

Welcome to the next generation in fire detection.

With an innovative flush-mounted design and chamberless technology, the Soteria Dimension Optical Detector blends seamlessly into its environment, making it ideal for interiors requiring a premium aesthetic.

### **CONTENTS**

03 How does it work?05 Features & benefits06 Installation guidelines07 Help & support

Soteria Dimension is brought to you by Apollo Fire Detectors, the UK's leading manufacturer of fire detection and alarm devices. With a global reputation for innovation, quality and reliability, Apollo products keep people safe from fire in over 100 countries around the world. Soteria Dimension incorporates unique optical sensors that streamline the design and enable flush mounting.

Using a combination of infra-red LEDs and photo-diodes, the sensors detect smoke particles, while chamberless technology eliminates dust and insect ingress to reduce false alarms.

Available in white with a hygenic wipeclean finish, Soteria Dimension is ideal for high-end interiors, from private homes, luxury hotels and designer shops to restaurants, galleries and bars.



Soteria Dimension complies with the European Standards EN54 Part 7 for optical detectors and EN54 Part 17 for isolators. Additional approvals include:







LPCB
















## **FEATURES & BENEFITS** MAXIMUM PROTECTION : UNIQUE DESIGN

## 01

02

03

Delivers the **highest level** of fire safety, effectively detecting smoke particles using optical sensors.

Flush-mounted design

to blend in seamlessly

with its surroundings.

## Integrated switchable **isolator** incorporated as standard.

04

05 enables Soteria Dimension of the Apollo Protocol – XP95, Discovery and backward compatibility.

Chamberless technology eliminates dust and insect ingress to **minimise** false alarms.

# Supports all three levels CoreProtocol – enabling

06 Comprehensively tested to exceed EN54 standards.

## 07

Available in white to look sleek, polished and refined.

## **8**0

Easy, wipe-clean finish to maintain high standards of hygiene.

04

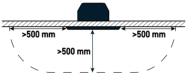
### INSTALLATION GUIDELINES

### WE'RE HERE TO HELP

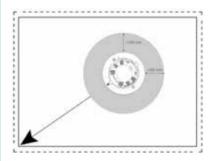
> Soteria Dimension fits flush to the ceiling with minimum intrusion, looking streamlined

and discrete. For optimal performance, we recommend the following guidelines.

- Site in rooms larger than 1m x 1m in accordance with BS5839-1.
- Position the detector away from other objects, such as air con filters, lights and doors.
- Minimum clearance must be 500mm on all sides.
- Avoid areas exposed to steam and high levels of dust or fumes, such as bathrooms, kitchens and rest rooms.



Leave 500mm clearance on all sides of the detector.



Position the detector to face the longest clear line of sight – the commission label on the faceplate will help you define the correct orientation. Find your comprehensive installation guide and datasheet online at apollo-fire.co.uk/dimension

For installation, siting, maintenance and testing 'how-to' videos, please visit www.youtube.com/user/ ApolloFireDetectors

For further support and enquiries, call our friendly team on +44 (0)23 9249 2412



Apollo Fire Detectors Limited 36 Brookside Road, Havant Hampshire P09 1JR

Telephone +44 (0)23 9249 2412 Email enquiries@apollo-fire.com apollo-fire.co.uk



## KEEPING YOU SAFE FROM FIRE. ALWAYS.

Our purpose is simple; to keep people safe from fire every second of every day.

We specialise in the design and manufacture of high-quality fire detection solutions that protect people from fire in over 100 countries around the world. We are proud to be a part of Halma, a FTSE 50 global group of life-saving technology companies.

Apollo Fire Detectors Limited 36 Brookside Road, Havant Hampshire P09 1JR Telephone +44 (0)23 9249 2412 Email enquiries@apollo-fire.com apollo-fire.co.uk